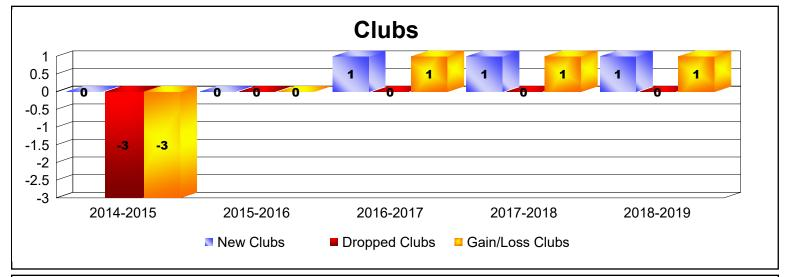
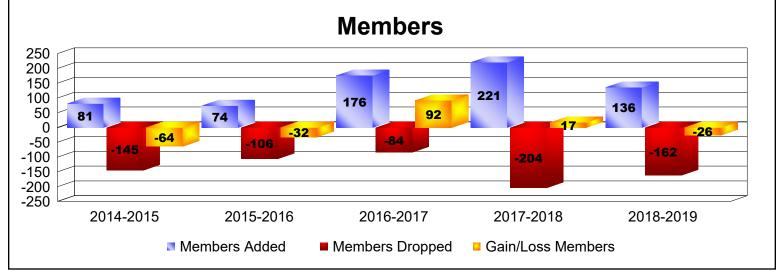
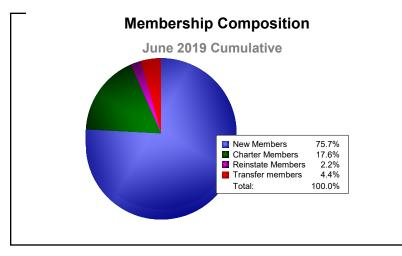
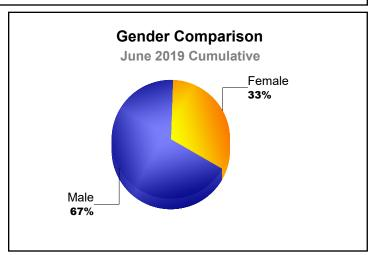
District 11 B1 As of June 2019 Cumulative

Year	New Clubs	Dropped Clubs	Gain/ Loss Clubs	New Members	Charter Members	Reinstate Members	Transfer Members	Total Member Added	Total Members Dropped	Gain/ Loss Members
2014-2015	0	-3	-3	69	3	6	3	81	-145	-64
2015-2016	0	0	0	62	4	2	6	74	-106	-32
2016-2017	1	0	1	100	71	4	1	176	-84	92
2017-2018	1	0	1	135	75	4	7	221	-204	17
2018-2019	1	0	1	103	24	3	6	136	-162	-26
Average	1	-1	0	94	35	4	5	138	-140	-3









MBR0065 Page 1 of 1 10/23/2019 1:29:22PM